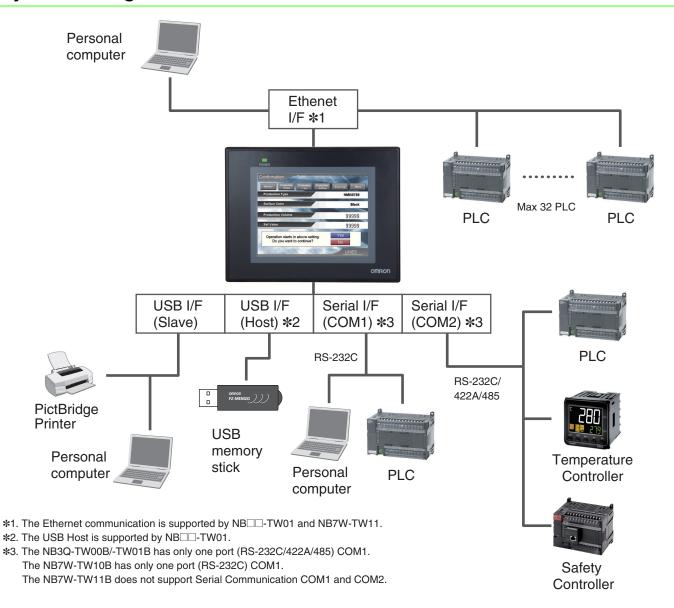
# NB series/NB-S series

# The feature-rich, economic programmable terminal

- More than 65,000 display colors TFT, color touch-screen for all models
- Available in sizes ranging from 3 to 10 inches
- Long-life LED backlight
- Serial, USB or Ethernet communication
- USB memory stick support (only NB series)



# **System Configuration**



Windows is registered trademarks of Microsoft Corporation in the USA and other countries.

Microsoft product screen shot(s) reprinted with permission from Microsoft Corporation.

Other company names and product names in this document are the trademarks or registered trademarks of their respective companies. The product photographs and figures that are used in this catalog may vary somewhat from the actual products.

### NB series/NB-S series

# **Ordering Information**

#### **Programmable Terminal**

Series	Specifications	Model
	3.5 inch, TFT LCD, Color, 320 × 240 dots	NB3Q-TW00B
	3.5 inch, TFT LCD, Color, 320 × 240 dots, USB Host, Ethernet	NB3Q-TW01B
	5.6 inch, TFT LCD, Color, 320 × 234 dots	NB5Q-TW00B
NB series	5.6 inch, TFT LCD, Color, 320 × 234 dots, USB Host, Ethernet	NB5Q-TW01B
	7 inch, TFT LCD, Color, 800 × 480 dots	NB7W-TW00B
	7 inch, TFT LCD, Color, 800 × 480 dots, USB Host, Ethernet	NB7W-TW01B
	10.1 inch, TFT LCD, Color, 800 × 480 dots, USB Host, Ethernet	NB10W-TW01B
ND C corice	7 inch, TFT LCD, Colors, 800 × 480 dots, RS-232C only	NB7W-TW10B
NB-S series	7 inch, TFT LCD, Color, 800 × 480 dots, Ethernet only	NB7W-TW11B

#### **Options**

Product name	Specifications	Model
Software	Supported Operating Systems: Windows 10, Windows 8.1, Windows 8, Windows 7, Windows Vista®, Windows XP (SP3 or higher). Note: Except for Windows XP 64-bit version Download from Omron's regional websites.	NB-Designer *
	For NB to PLC via RS-232C (CP/CJ/CS), 2 m	XW2Z-200T
NB-to-PLC Connecting cable	For NB to PLC via RS-232C (CP/CJ/CS), 5 m	XW2Z-500T
Gubic	For NB to PLC via RS-422A/485, 2 m	NB-RSEXT-2M
	For the NB3Q contains 5 sheets	NB3Q-KBA04
Diamley protective cheets	For the NB5Q contains 5 sheets	NB5Q-KBA04
Display protective sheets	For the NB7W contains 5 sheets	NB7W-KBA04
	For the NB10W contains 5 sheets	NB10W-KBA04
Attachment	Mounting bracket for NT31/NT31C series to NB5Q series	NB5Q-ATT01

Note: Use a standard USB cable (Type A male to Type B male) or standard Ethernet cable (10 BASE-T/100 BASE-TX twisted-pair cable) to connect the NB series to software (personal computer).

Use a standard Ethernet cable (10 BASE-T/100 BASE-TX twisted-pair cable) to connect the NB series to a PLC. For detail, refer to the NB

Series Setup Manual (Cat. No. V107).

- \* The NB5Q-TW01B and NB7W-TW01B are supported by NB-Designer version 1.10 or higher.
- \* The NB3Q-TW0 B and NB10W-TW01B are supported by NB-Designer version 1.20 or higher.
- \* The NB7W-TW1□B are supported by NB-Designer version 1.40 or higher.

#### **System Configuration**

Items	Minimum Configurations
Operating System (OS)	Microsoft Windows XP (SP3 or higher) Microsoft Windows Vista (32-bit or 64-bit edition) Microsoft Windows 7 (32-bit or 64-bit edition) Microsoft Windows 8 (32-bit or 64-bit edition) Microsoft Windows 8.1 (32-bit or 64-bit edition) Microsoft Windows 10 (32-bit or 64-bit edition)
CPU	Windows computers with CPU recommended for OS
Memory	512 MB or more
Hard Disk	2.5 GB or more, with the disk space more than 800 MB at least
Display	Supports the display with resolution of $800\times600$ and 16-bit high color (1024 $\times$ 768 and 32-bit true color are recommended.) .
Communication ports	RS-232C Port, USB Port, Ethernet Port

#### **Recommended USB Memory**

Product name	Specifications	Model
USB memory stick	Capacity: 2 GB	FZ-MEM2G
OSB Memory stick	Capacity: 8 GB	FZ-MEM8G

# **Specifications**

#### НМІ

	NB	3Q	NE	5Q	NE	7W	NB10W
Specifications	TW00B	TW01B	TW00B	TW01B	TW00B TW10B	TW01B TW11B	TW01B
Display type	3.5" TI	FT LCD	5.6" TI	T LCD	7" TF	T LCD	10.1" TFT LCD
Display resolution (H × V)	320	× 240	320	× 234	800	× 480	800 × 480
Number of colors			ı.	65,536	1		
Front-side LED	Y		Yes		TW00B/TW01B: Yes TW10B/TW11B: No		Yes
Backlight Life	50,000 hours (Typ) of operating time at the normal temperature (25°C) with 40% brightness *					orightness *	
Touch panel	Type: resistive type Operation force: 0.5 to 0.8 N Press endurance: min. 1,000,000 times (at 25°C)						
Dimensions in mm (H $\times$ W $\times$ D)	103.8 × 129.8 × 52.8		202 × 46	210.8 × 268.8 × 54.0			
Weight	300 g max.	305 g max.	620 g max.	627 g max.	TW00B: 710 g max. TW10B: 603 g max.	TW01B: 715 g max. TW11B: 607 g max.	1525 g max.

<sup>\*</sup>This is the estimated time when the luminous intensity is decreased by 40% per LED at room temperature and humidity. It is a typical value. Omron accepts NB Programmable Terminals, including the HMI, for repair and analysis within five years of the manufacture date. Repair products (excluding battery replacement) will be replaced with a new substitute product. Analysis will be performed to identify the cause of failure for each module. (Fees apply for out-of-warranty work.)

#### **Functionality**

ND Carias	NB	3Q	NE	NB5Q NB7W		NB10W		
NB Series	TW00B	TW01B	TW00B	TW01B	TW00B	TW01B	TW01B	
Memory interface	No	USB Memory	No	USB Memory	No	USB Memory	USB Memory	
Serial (COM1)	RS-232C/422A/485 (not isolated), Transmission distance: 15 m Max. (RS-232C), 500 m Max. (RS-422A/485), Connector: D-Sub 9-pin		RS-232C, Transmission distance: 15 m Max., Connector: D-Sub 9-pin					
Serial (COM2)	N	lo	RS-232C/422A/489 Transmission dista Connector: D-Sub	nce: 15 m Max. (RS-	-232C), 500 m Max.	(RS-422A/485),		
USB Host	No	1 port Equivalent to USB 2.0 full speed, type A, Output power 5 V, 150 mA	No	1 port Equivalent to USB 2.0 full speed, type A, Output power 5 V, 150 mA	No	1 port Equivalent to USB A, Output power 5	2.0 full speed, type V, 150 mA	
USB Slave	1 port (for screen data transmission with a PC and Pictbridge printing) Equivalent to USB 2.0 full speed, type B, Transmission distance: 5 m							
Ethernet	No	10/100 base-T	No	10/100 base-T	No	10/100 base-T	10/100 base-T	

ND Cimula Carias	NB	7W			
NB-Simple Series	TW10B	TW11B			
Memory interface	No				
Serial (COM1)	RS-232C, Transmission distance: 15 m Max., Connector: D-Sub 9-pin	No			
Serial (COM2)	No				
USB Host	No				
USB Slave	1 port (for screen data transmission with a PC and Pictbridge printing) Equivalent to USB 2.0 full speed, type B, Transmission distance: 5 m				
Ethernet	No	10/100 base-T			

# NB series/NB-S series

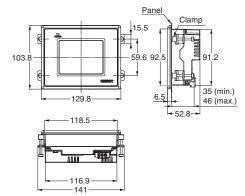
#### General

	NB	3Q	NB	5Q	NB	7W	NB10W
Specifications	TW00B	TW01B	TW00B	TW01B	TW00B TW10B	TW01B TW11B	TW01B
Line voltage		20.4 to 27.6 VDC (24 VDC -15 to 15%)					
Power consumption	5 W	9 W	6 W	10 W	7 W	TW01B: 11 W TW11B: 6 W	14 W
Battery lifetime		5 years (a	at 25°C) *		5 years (a TW10B/	TW01B: at 25°C) <b>*</b> TW11B: lo	5 years (at 25°C)
Degree of protection	Fr	ont operation p	art: IP65 (Dust	proof and drip	proof only from	the front of the	e panel)
Applicable standards		EC Directives	s, KC, cUL508		TW10B/TW11	s, KC, cUL508	EC Directives, KC, cUL508
Operating environment	No corrosive gases.						
Noise immunity	Compliant with IEC61000-4-4, 2 KV (Power ca		cable)				
Ambient operating temperature	re 0 to 50°C						
Ambient operating humidity			10% to 90	% RH (withou	t condensation)	١	

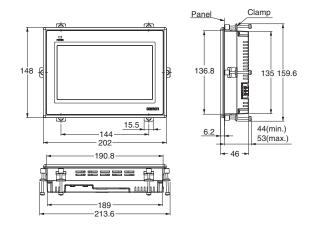
Note: Flash memory can be written to up 100,000 times. \* In-factory battery replacement is available for the NB10W only within 5 years of the date of manufacture. Battery replacement is not available for the NB3Q/5Q/7W.

Dimensions (Units: mm)

#### NB3Q-TW00B/-TW01B

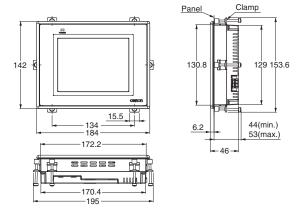


NB7W-TW00B/-TW01B NB7W-TW10B/-TW11B

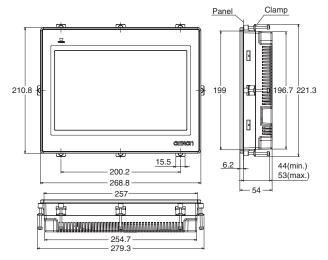


Model	Panel cutout (H × V mm)
NB3Q-TW00B/-TW01B	119.0 (+0.5/-0) × 93.0 (+0.5/-0)
NB5Q-TW00B/-TW01B	172.4 (+0.5/-0) × 131.0 (+0.5/-0)
NB7W-TW00B/-TW01B NB7W-TW10B/-TW11B	191.0 (+0.5/-0) × 137.0 (+0.5/-0)
NB10W-TW01B	258.0 (+0.5/-0) × 200.0 (+0.5/-0)

#### NB5Q-TW00B/-TW01B



NB10W-TW01B



Applicable panel thickness: 1.6 to 4.8 mm

## **Related Manuals**

Cat. No	Model	Name
V106	NB-Designer	NB Series NB-Designer Operation Manual
V107	NB3Q-TW00B/-TW01B NB5Q-TW00B/-TW01B NB7W-TW00B/-TW01B NB10W-TW01B	NB Series Setup Manual
V108	NB3Q-TW00B/-TW01B NB5Q-TW00B/-TW01B NB7W-TW00B/-TW01B NB10W-TW01B	NB Series Host Connection Manual
V109	NB3Q-TW00B/-TW01B NB5Q-TW00B/-TW01B NB7W-TW00B/-TW01B NB10W-TW01B	NB Series Startup Guide
V122	NB7W-TW10B/-TW11B	NB-S Series User's Manual

# **NB Series**

#### NB3Q/NB5Q/NB7W/NB10W



Ethernet I/F

Serial I/F (COM1) RS-232C

**Serial I/F** (COM2) RS-232C/422A/485

## [Ethernet Communications]

#### OMRON

- · CP Series
- · CJ/CJ2/CS/NJ/NX1/NX1P Series

#### Mitsubishi

- · L Series (CPU Ethernet port)
- · QnU Series (CPU Ethernet port)
- · QnUDV Series (CPU Ethernet port)
- · Q Series/L Series
  - (Ethernet Communication Unit)
- · FX Series (Communication expansion board)

#### **KEYENCE**

· KV Series (KV-5000)

#### Siemens

- · S7-200 (Smart) Series
- · S7-300 Series
- · S7-1200 Series

#### Allen-Bradley (Rockwell)

· MicroLogix Series

#### **Modbus**

· Modbus TCP Slave

### [Serial Communications]

#### OMRON

- · CP Series
- · CJ/CJ2/CS/NJ/NX1P Series
- · C Series
- · G9SP Series

#### Mitsubishi

- · FX Series (CPU)
- · FX Series (Communication expansion board)
- · Q Series (CPU)
- · QnU Series (CPU)
- · Q Series/L Series (Serial Communication Unit)

#### KEYENCE

· KV Series (KV-3000)

#### **Panasonic**

· FP Series

#### Siemens

- · S7-200 Series
- · S7-300/400 Series

#### Allen-Bradley (Rockwell)

- · SLC500/MicroLogix Series
- · CompactLogix/ControlLogix Series

#### Schneider

- · TSX-Micro/Premium/Nano Series
- · Twido Series

#### **GE Fanuc**

- · Series 90-30
- · VersaMax/VersaMax Micro & Nano Series

#### Delta

· DVP Series

#### LG (LS)

- · Master-K Series
- · XGT Series

#### Modbus

- · Modbus ASCII
- · Modbus RTU
- · Modbus RTU Slave
- · Modbus RTU Extend
  - --- OMRON: Temperature Controller E5CC/E5EC, Inverter 3G3MX2-V1 or later
- **Note: 1.** The Ethernet communication is supported by NB□□-TW01 and NB7W-TW11.
  - 2. The USB Host is supported by NB□□-TW01.
  - The NB3Q-TW00B/-TW01B has only one port (RS-232C/422A/485) COM1. The NB7W-TW10B has only one port (RS-232C) COM1.
    - The NB7W-TW10B has only one port (N3-2020) COM1.

      The NB7W-TW11B does not support Serial Communications COM1 and COM2.

Carriani	Sauta a	Mo	odel
Company	Series	Ethernet communication	Serial communication
	CP Series	CP1L-EM/-EL (Built-in Ethernet port) CP1H, CP1L, CP1E (CP1W-CIF41 Option Board required)	CP1H, CP1L, CP1E
OMRON	CJ/CJ2/CS/NJ/NX1/NX1P Series	CJ1W-ETN21/EIP21 CS1W-ETN21/EIP21 CJ2H-□□□-EIP, CJ2M-CPU3□ NJ□01 NX102-□□□□ NX1P2-□□□□	CJ1_, CJ2_, CS1_ NJ_01 (CJ1W-SCU_2 Unit required) NX1P2 (NX1W-CIF_ Option Board required)
	C Series		C200HX/HG/HE(-Z) CQM1H CPM1□/2□
	G9SP Series		G9SP-N□□□ (CP1W-CIF01 Option Board required)
	* For connectable OMRON PLC m Manual (Cat. No. V106).	nodels, refer to the Appendices in the	
	FX Series (Port built into CPU)		FX1N/1NC/2N/2NC/3G/3GC FX1S FX3U/3UC/3S
	FX Series (Communication expansion board)	FX3U-ENET-L	FX-485ADP/485BD/232BD
	Q Series (Port built into CPU)		Q00, Q00J, Q01, Q02, Q02H, Q06H, Q12H, Q25H
Mitsubishi	QnU Series (Port built into CPU)	Q03UDE, Q04UDEH, Q06UDEH, Q10UDEH, Q13UDEH, Q20UDEH, Q26UDEH, Q50UDEH, Q100UDEH	Q00UCPU, Q01UCPU, Q02UCPU, Q03UD, Q04UDH, Q06UDH
	QnUDV Series (Port built into CPU)	Q26UDV	
	Q Series (Communication Unit)	QJ71E71-100	QJ71C24/-R2 QJ71C24N/-R2/-R4
	L Series (Port built into CPU)	L02CPU/-P, L06CPU/-P, L26CPU/-P/-BT/-PBT	
	L Series (Communication Unit)	LJ71E71-100	LJ71C24/-R2
KEYENCE	KV Series (Port built into CPU)	KV-5000	KV-3000
Panasonic	FP Series		FP, FP0, FP1, FP2, FP3, FP2SH, FP10S/SH, FP-M, FP-e, FP-X
	S7-200 Series	CP243-1, CP243-1 IT, SMART CPU CR40, SMART CPU SR20	CPU212/214/215/216 CPU221/222/224/226
Siemens	S7-300/400 Series	CP343-1, CP343-1 IT, CPU315-2 PN/DP, CPU317-2 PN/DP, CPU319-3 PN/DP	CPU312/313/314/315/316/318 CPU412/413/414/416/417
	S7-1200 Series	CPU1211C, CPU1214C	
Allen-Bradley (Rockwell)	SLC500/MicroLogix Series	MicroLogix 1100/1400 (Built-in Ethernet port), MicroLogix 1000/1200/ 1400/1500 (1761-NET-ENI Unit)	MicroLogix1000/1200/1400/1500 SLC 5
,	CompactLogix/ControlLogix Series		1756-L61/63 1769-L20/30/31/32E/35E
0-1	TSX-Micro/Premium/Nano Series		TSX 37/P57/07
Schneider	Twido Series		TWD LCAA/LMDA
	Series 90-30		IC693CPU/CSE
GE Fanuc	VersaMax/ VersaMax Micro & Nano Series		CPU001/002/005/E05 IC200UAL/UDD/UDR/UAA/UAR
Delta	DVP Series		DVP-□□ES/EX/SS DVP-□□SA/SX/SC DVP-□□EH/EH2/SV
IG(IS)	Master-K Series		K120s, K200s
LG (LS)	XGT Series		XGB
Modbus	Modbus	Modbus TCP Slave	Modbus ASCII Modbus RTU Modbus RTU Slave Modbus RTU Extend OMRON:Temperature Controller etc.

Note: OMRON does not guarantee the normal operation of all PLCs in each series. The NB series can be connected to temperature controllers, inverters, and other devices. For details, refer to the NB Series Host Connection Manual (Cat.No V108).

MEMO
MEMO

# **Terms and Conditions Agreement**

#### Read and understand this catalog.

Please read and understand this catalog before purchasing the products. Please consult your OMRON representative if you have any questions or comments.

#### Warranties.

- (a) Exclusive Warranty. Omron's exclusive warranty is that the Products will be free from defects in materials and workmanship for a period of twelve months from the date of sale by Omron (or such other period expressed in writing by Omron). Omron disclaims all other warranties, express or implied.
- (b) Limitations. OMRON MAKES NO WARRANTY OR REPRESENTATION, EXPRESS OR IMPLIED, ABOUT NON-INFRINGEMENT, MERCHANTABILITY OR FITNESS FOR A PARTICULAR PURPOSE OF THE PRODUCTS. BUYER ACKNOWLEDGES THAT IT ALONE HAS DETERMINED THAT THE PRODUCTS WILL SUITABLY MEET THE REQUIREMENTS OF THEIR INTENDED USE.

Omron further disclaims all warranties and responsibility of any type for claims or expenses based on infringement by the Products or otherwise of any intellectual property right. (c) Buyer Remedy. Omron's sole obligation hereunder shall be, at Omron's election, to (i) replace (in the form originally shipped with Buyer responsible for labor charges for removal or replacement thereof) the non-complying Product, (ii) repair the non-complying Product, or (iii) repay or credit Buyer an amount equal to the purchase price of the non-complying Product; provided that in no event shall Omron be responsible for warranty, repair, indemnity or any other claims or expenses regarding the Products unless Omron's analysis confirms that the Products were properly handled, stored, installed and maintained and not subject to contamination, abuse, misuse or inappropriate modification. Return of any Products by Buyer must be approved in writing by Omron before shipment. Omron Companies shall not be liable for the suitability or unsuitability or the results from the use of Products in combination with any electrical or electronic components, circuits, system assemblies or any other materials or substances or environments. Any advice, recommendations or information given orally or in writing, are not to be construed as an amendment or addition to the above warranty.

See http://www.omron.com/global/ or contact your Omron representative for published information.

#### **Limitation on Liability; Etc.**

OMRON COMPANIES SHALL NOT BE LIABLE FOR SPECIAL, INDIRECT, INCIDENTAL, OR CONSEQUENTIAL DAMAGES, LOSS OF PROFITS OR PRODUCTION OR COMMERCIAL LOSS IN ANY WAY CONNECTED WITH THE PRODUCTS, WHETHER SUCH CLAIM IS BASED IN CONTRACT, WARRANTY, NEGLIGENCE OR STRICT LIABILITY.

Further, in no event shall liability of Omron Companies exceed the individual price of the Product on which liability is asserted.

#### Suitability of Use.

Omron Companies shall not be responsible for conformity with any standards, codes or regulations which apply to the combination of the Product in the Buyer's application or use of the Product. At Buyer's request, Omron will provide applicable third party certification documents identifying ratings and limitations of use which apply to the Product. This information by itself is not sufficient for a complete determination of the suitability of the Product in combination with the end product, machine, system, or other application or use. Buyer shall be solely responsible for determining appropriateness of the particular Product with respect to Buyer's application, product or system. Buyer shall take application responsibility in all cases.

NEVER USE THE PRODUCT FOR AN APPLICATION INVOLVING SERIOUS RISK TO LIFE OR PROPERTY OR IN LARGE QUANTITIES WITHOUT ENSURING THAT THE SYSTEM AS A WHOLE HAS BEEN DESIGNED TO ADDRESS THE RISKS, AND THAT THE OMRON PRODUCT(S) IS PROPERLY RATED AND INSTALLED FOR THE INTENDED USE WITHIN THE OVERALL EQUIPMENT OR SYSTEM.

#### **Programmable Products.**

Omron Companies shall not be responsible for the user's programming of a programmable Product, or any consequence thereof.

#### **Performance Data.**

Data presented in Omron Company websites, catalogs and other materials is provided as a guide for the user in determining suitability and does not constitute a warranty. It may represent the result of Omron's test conditions, and the user must correlate it to actual application requirements. Actual performance is subject to the Omron's Warranty and Limitations of Liability.

#### **Change in Specifications.**

Product specifications and accessories may be changed at any time based on improvements and other reasons. It is our practice to change part numbers when published ratings or features are changed, or when significant construction changes are made. However, some specifications of the Product may be changed without any notice. When in doubt, special part numbers may be assigned to fix or establish key specifications for your application. Please consult with your Omron's representative at any time to confirm actual specifications of purchased Product.

#### **Errors and Omissions.**

Information presented by Omron Companies has been checked and is believed to be accurate; however, no responsibility is assumed for clerical, typographical or proofreading errors or omissions.

Note: Do not use this document to operate the Unit.

#### **OMRON Corporation Industrial Automation Company**

Kyoto, JAPAN

Contact: www.ia.omron.com

Regional Headquarters
OMRON EUROPE B.V.
Wegalaan 67-69, 2132 JD Hoofddorp
The Netherlands Tel: (31)2356-81-300/Fax: (31)2356-81-388

#### OMRON ASIA PACIFIC PTE. LTD.

No. 438A Alexandra Road # 05-05/08 (Lobby 2), Alexandra Technopark, Singapore 119967 Tel: (65) 6835-3011/Fax: (65) 6835-2711

OMRON ELECTRONICS LLC 2895 Greenspoint Parkway, Suite 200 Hoffman Estates, IL 60169 U.S.A. Tel: (1) 847-843-7900/Fax: (1) 847-843-7787

#### OMRON (CHINA) CO., LTD.

Room 2211, Bank of China Tower, 200 Yin Cheng Zhong Road, PuDong New Area, Shanghai, 200120, China Tel: (86) 21-5037-2222/Fax: (86) 21-5037-2200

#### **Authorized Distributor:**

© OMRON Corporation 2011-2021 All Rights Reserved. In the interest of product improvement, specifications are subject to change without notice.

CSM\_1\_5

Cat. No. V439-E1-04 0121 (0616)